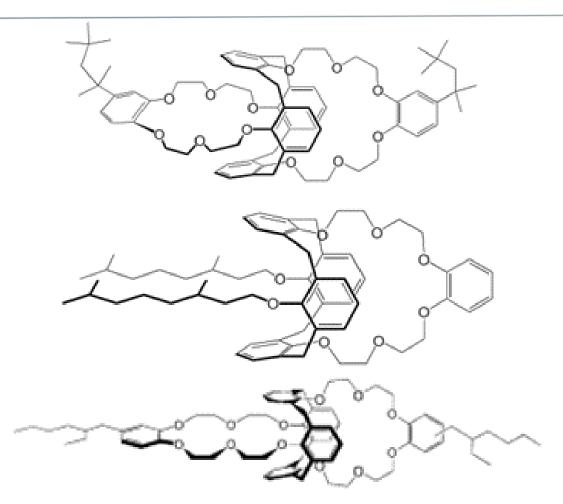




#### **MATERIALS**



Calix[4]arene-bis(tertoctylbenzocrown-6, C<sub>72</sub>H<sub>92</sub>O<sub>12</sub> (BOBCalix)

1,3-alt-25,27-Bis(3,7dimethyloctyl-1oxy)calix[4]arene-benzocrown-6,  $C_{62}H_{82}O_8$ (MAXCalix)

Calix[4]arene-bis[4-(2-ethylhexyl)benzo-crown-6], C<sub>72</sub>H<sub>92</sub>O<sub>12</sub> (BEBHCalix)



#### **OUR GOALS**

To develop new resins based on different calixarenes and diluents for:

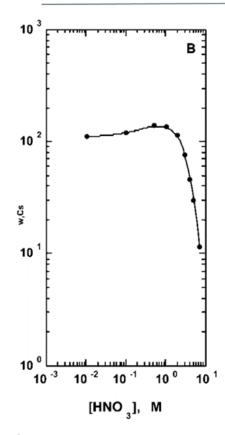
- separation of Cs and Rb from weak acid solutions with possibility of elution with strong acid,
- ► separation of Cs and Rb from elevated acid solutions with possibility of elution with water or weak acid.

It is necessary to perform some experiments to achieve these goals:

- ▶ to prepare prototypes based on the different calixarenes
- ► to study dependence of D<sub>w</sub> of different element on prototypes in HNO<sub>3</sub> and HCl
- ▶ to study influence of interferenting ions (like potassium) on Cs separation
- ► to determine breakthrough and full capacities of prototypes
- ▶ to perform elution tests for Rb and Cs separation

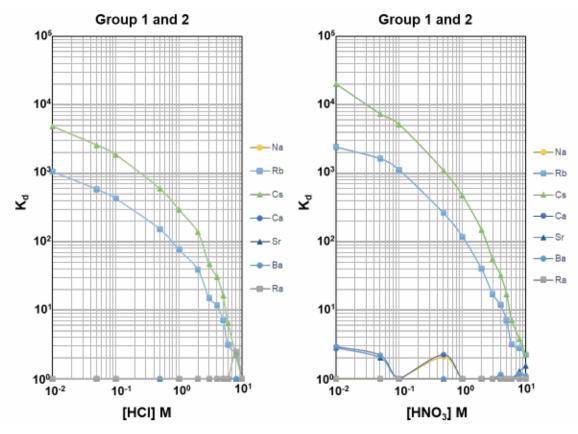


#### LITERATURE REVIEW



#### TK300 resin

- Calixarene based
- High selectivity for Cs and Rb over other elements at low to medium acid
- Interference by K<sup>+</sup>
- Limited capacity
- Work on additional resins

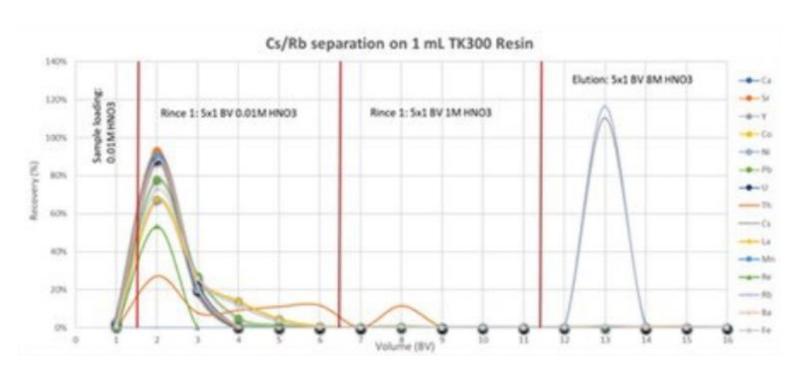


All data provided by B. Russel et al. (NPL)

Cs sorption on 0.05 M BC6B in 1,2-DCE supported on Amberchrom CG-71 m [Dietz, 2006].



#### LITERATURE REVIEW



- Cs and Rb loaded
   from 0.01 1M HNO<sub>3</sub>
- Rinse with 1M HNO<sub>3</sub> to remove impurities
- Elution at high HNO<sub>3</sub>
- Cs/Rb separation possible if needed
- Preferably use for low K samples (e.g. decommissioning samples)



# COMPOSITION OF PROTOTYPES

Table 1. Compositions of the sorbents.

Prototype	CA	Capacity
PR1	MAX	High (>14 mg Cs/g)
PR2	BEBH	High
PR3	ВОВ	Low (<3 mg Cs/g)
PR4	ВОВ	Low
PR5	MAX	Low
PR6	BEBH	Low
PR7*	MAX	High
PR8*	BEBH	Low
PR9*	MAX	High
PR10*	BEBH	High
PR11*	BEBH	High
PR13	BEBH	High

<sup>\* –</sup> prototypes based on IL.



### D<sub>W</sub> of Cs, Rb and Tl in HNO<sub>3</sub>

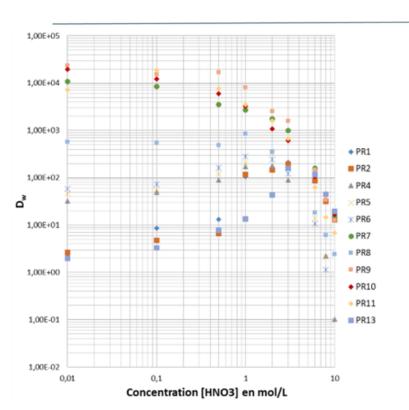


Fig. 1: Acid dependency of Dw for Cs<sup>+</sup> on PR1-13 in HNO<sub>3</sub>

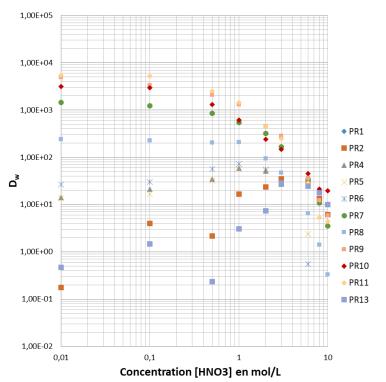


Fig. 2: Acid dependency of Dw for Rb<sup>+</sup> on PR 1-13 in HNO<sub>3</sub>

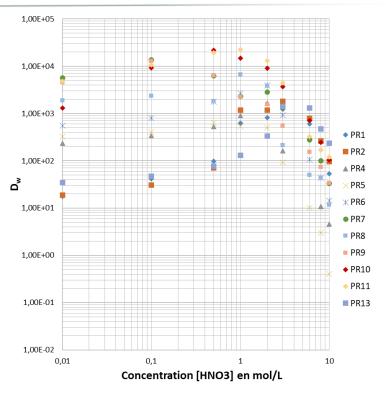


Fig. 3: Acid dependency of Dw for TI<sup>+</sup> on PR1-13 in HNO<sub>3</sub>

Most of element were not sorbed in HNO<sub>3</sub> Dw Cs > Dw Rb PR7,9-11 > PR1-6,8,13 Maximum of  $D_w$  Cs, Rb in 2-3 M HNO<sub>3</sub> for PR1-6 Decrease of  $D_w$  Cs, Rb for IL PR7,9-11



### D<sub>w</sub> of elements in HCl

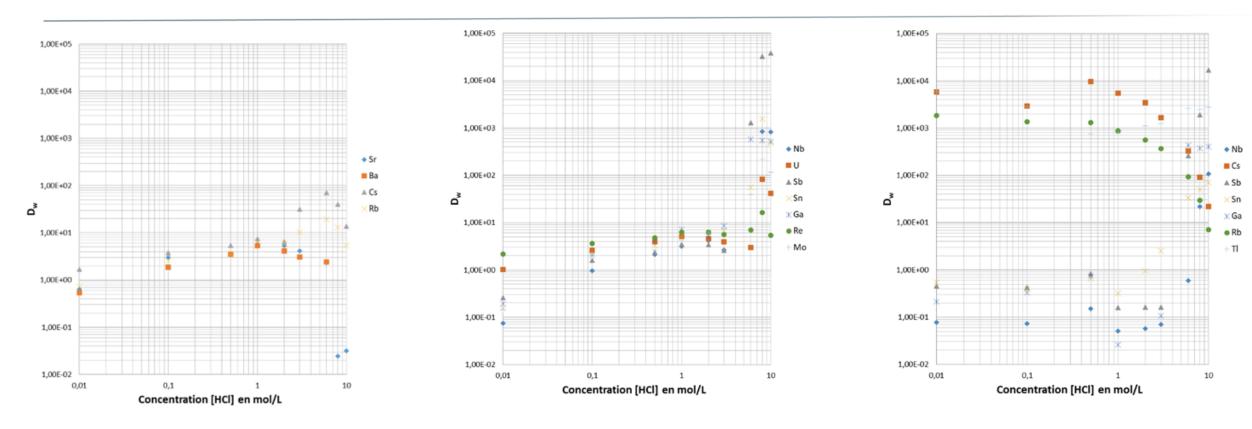


Fig. 4: Acid dependency Dw for various ions on PR1 in HCl

Fig. 5: Acid dependency Dw for various ions on PR1 in HCI

▶ PR1 weakly sorb Cs from HCl and only at high concentration

- ▶ Dependences of Cs and Rb D<sub>w</sub> on IL PR7 in HCl are like HNO<sub>3</sub>
- ► Elements which form chloride complexes sorb at high concentration of HCl

Fig. 6: Acid dependency Dw for various ions on PR7 in HCL



### KNO<sub>3</sub> dependency of Dw for Cs ion

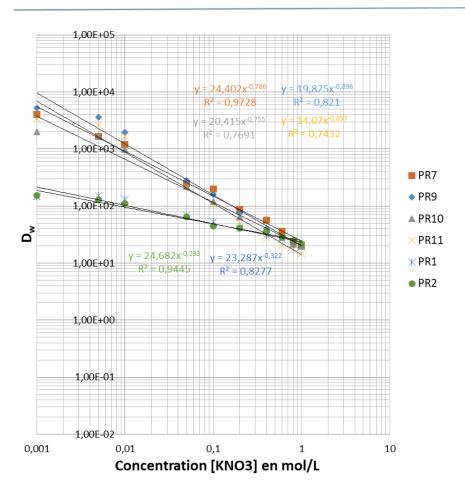


Fig. 7: KNO<sub>3</sub> dependency of Dw for Cs ion on high-capacity PR 1,2,7-11 in 1 M HNO<sub>3</sub>

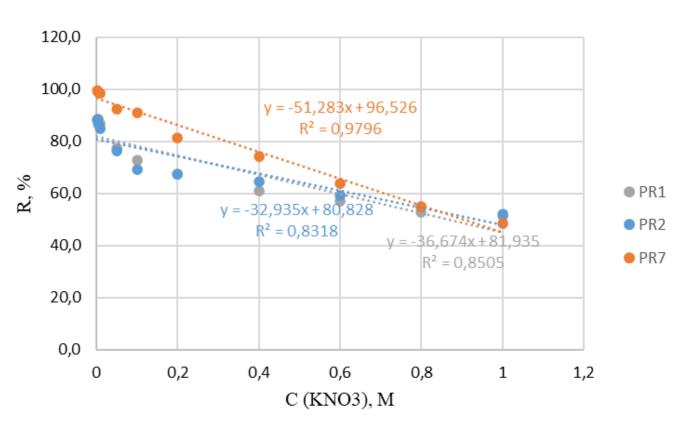


Fig. 8: KNO<sub>3</sub> dependency of efficiency of sorption on highcapacity PR 1,2,7 in 1 M HNO<sub>3</sub>

► Efficiency of sorption decreases by 50% in 1 M KNO<sub>3</sub>



### KNO<sub>3</sub> dependency of Dw for Cs ion

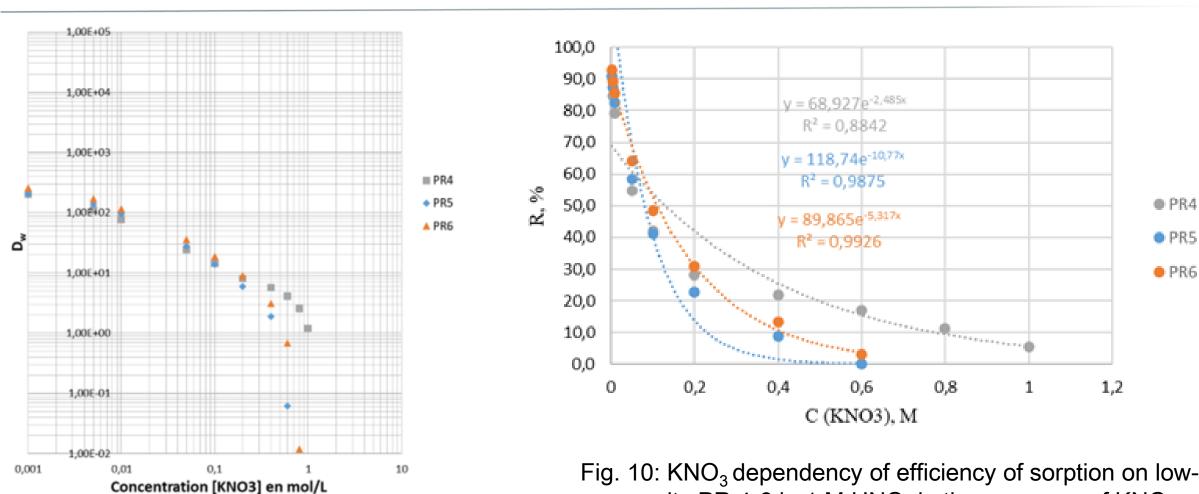


Fig. 9: KNO<sub>3</sub> dependency of efficiency of sorption on low-capacity PR 4-6 in 1 M HNO<sub>3</sub>

Fig. 10: KNO<sub>3</sub> dependency of efficiency of sorption on lowcapacity PR 4-6 in 1 M HNO<sub>3</sub> in the presence of KNO<sub>3</sub>

► There are no sorption in 1 M KNO<sub>3</sub>



### Capacity of prototypes (column experiment)

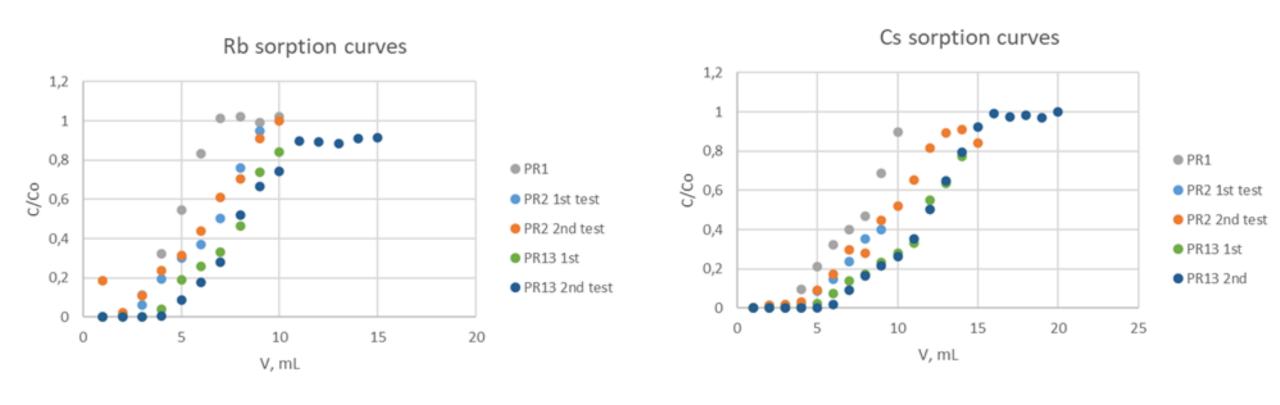
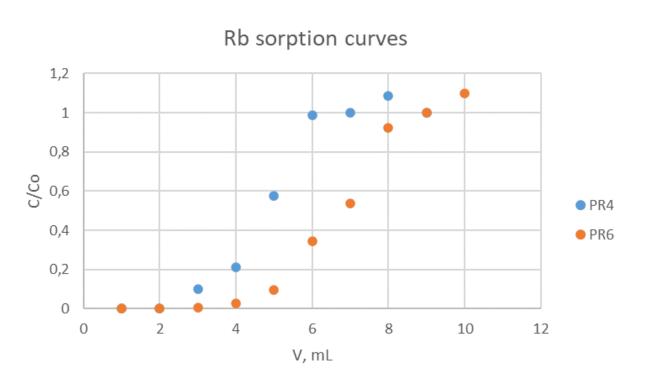


Fig. 11: Sorption curves of Rb on high-capacity prototypes in 3 M HNO<sub>3</sub>. Initial concentration of Rb is 2,5 mg/mL.

Fig. 12: Sorption curves of Cs on high-capacity prototypes in 3 M HNO<sub>3</sub>. Initial concentration of Cs is 2,5 mg/mL.



#### Capacity of prototypes (column experiment)



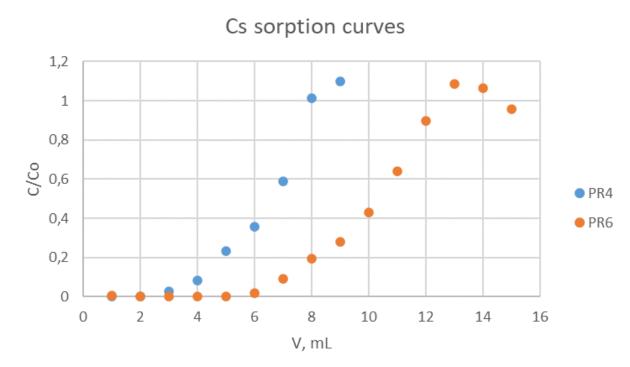


Fig. 13: Sorption curves of Rb on low-capacity prototypes in 3 M HNO<sub>3</sub>. Initial concentration of Rb is 0,25 mg/mL.

Fig. 14: Sorption curves of Cs on low-capacity prototypes in 3 M HNO<sub>3</sub>. Initial concentration of Cs is 0,25 mg/mL.



### Capacity of IL prototypes (column experiment)

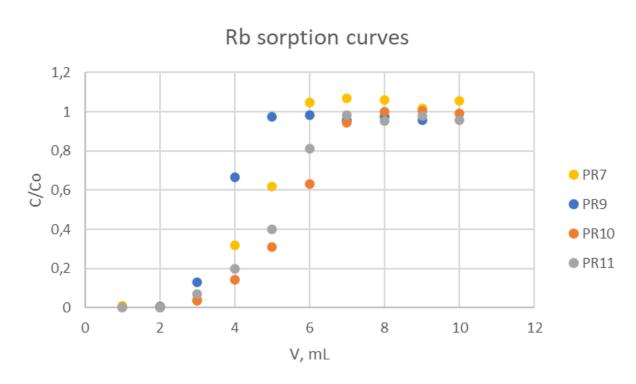


Fig. 15: Sorption curves of Rb on high-capacity prototypes in 1 M HNO<sub>3</sub>.

Initial concentration of Rb is 2,5 mg/mL.

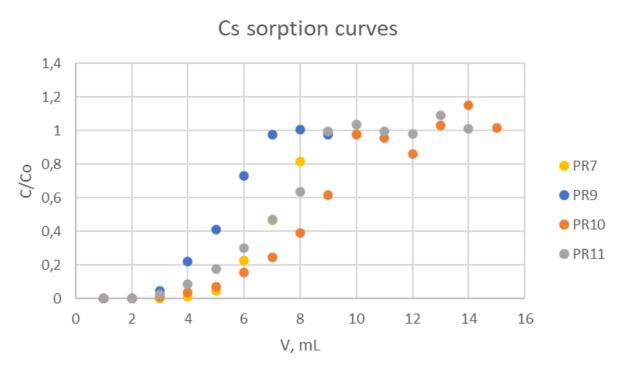


Fig. 16: Sorption curves of Cs on high-capacity prototypes in 1 M HNO<sub>3</sub>.

Initial concentration of Cs is 2,5 mg/mL.



### Capacity of IL prototypes (column experiment)

Table 2. Capacities of prototypes

PR Ion	DEC,	FDEC,	g <sub>theor</sub> ,	C (CA),	Elution				
	mg · g <sup>-1</sup>	mg · g <sup>-1</sup>	mg ⋅ g <sup>-1</sup>	mol/L	Elution				
	3 M HNO <sub>3</sub>								
PR1	Rb	6,0	12,6	13,1	0,5	112,0 (H <sub>2</sub> O)			
PR2	Rb	5,8	17,6	12,2	0,5	106,9 (H <sub>2</sub> O)			
PR4	Rb	0,63	1,29	1,82	0,1	69,2 (0,01 M HNO <sub>3</sub> )			
PR6	Rb	1,3	1,9	1,8	0,1	73,4 (0,01 M HNO <sub>3</sub> )			
PR13	Rb	14,1	26,9	17,3	1,0	62,7 (H <sub>2</sub> O)			
	1 M HNO <sub>3</sub>								
PR7	Rb	8,9	12,0	12,5	0,5	96,0 (10 M HNO <sub>3</sub> )			
PR9	Rb	6,5	10,4	8,1	0,3	104,0 (10 M HNO <sub>3</sub> )			
PR10	Rb	10,3	17,3	11,7	0,5	96,5 (10 M HNO <sub>3</sub> )			
PR11	Rb	6,9	15,8	7,8	0,3	94,1 (10 M HNO <sub>3</sub> )			

Table 2. Capacities of prototypes

PR Ion	DEC,	FDEC,	g <sub>theor</sub> ,	C (CA),	Elution				
	mg · g <sup>-1</sup>	$mg \cdot g^{-1}$	mg · g <sup>-1</sup>	mol/L	Elution				
	3 M HNO <sub>3</sub>								
PR1	Cs	9,3	21,5	20,4	0,5	106,3 (H <sub>2</sub> O)			
PR2	Cs	13,2	30,3	19,0	0,5	87,2 (H <sub>2</sub> O)			
PR4	Cs	0,86	1,66	2,84	0,1	87,5 (0,01 M HNO <sub>3</sub> )			
PR6	Cs	1,9	3,1	2,8	0,1	68,2 (0,01 M HNO <sub>3</sub> )			
PR13	Cs	19,0	35,1	26,9	1,0	92,7 (H <sub>2</sub> O)			
	1 M HNO <sub>3</sub>								
PR7	Cs	12,2	19,6	19,5	0,5	106,9 (10 M HNO <sub>3</sub> )			
PR9	Cs	9,3	14,4	12,6	0,3	91,7 (10 M HNO <sub>3</sub> )			
PR10	Cs	13,3	25,2	18,2	0,5	97,4 (10 M HNO <sub>3</sub> )			
PR11	Cs	10,0	21,2	12,1	0,3	97,4 (10 M HNO <sub>3</sub> )			



### Capacity of PR2 (static experiment)

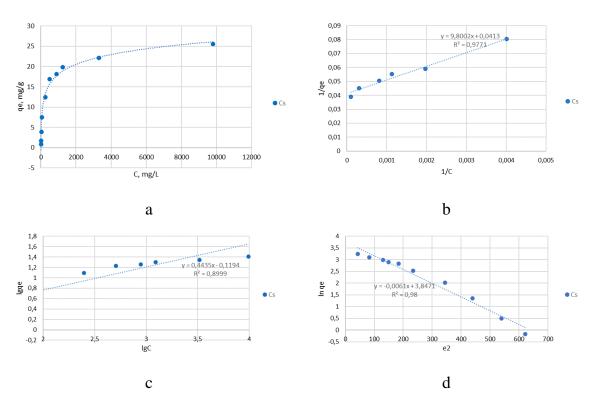


Fig. 17. Cs sorption isotherms with PR2: qe - C plot (a), linearized in coordinates 1/qe - 1/C plot (b), lgqe - lgC (c), lnqe - e2 (d).

Table 3. Capacity data of PR2.

	Capacity in			Langmuir	Maximum	
Element	column	DEC,	TDEC,	maximum	theoretical	
Element	experiment,	mg/g	mg/g	capacity,	capacity,	
	mg/g			mg/g	mg/g	
Rb	16.2*	6.3	18.6		12.2	
Cs	26.8*	13.2	30.3	24.2	19.0	

<sup>\* –</sup> sorption from 20 mL of 2,5 mg/mL Rb (Cs) solution, Rb and Cs quantitatively desorbed by 10 mL of water.

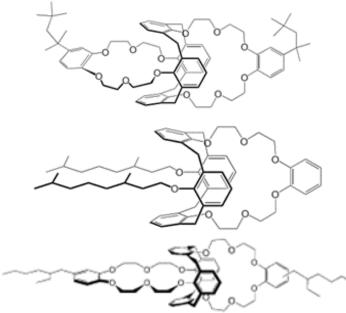


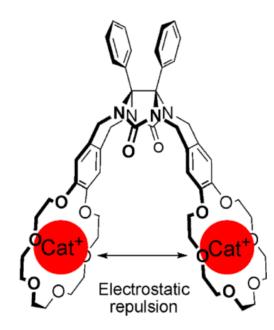
### Capacity of PR2 (static experiment)

Table 4. – Parameters of the sorption isotherms of Cs on PR2

	Langmuir isotherm		Freundlich isotherm			Dubinin-Radushkevich isotherm				
Resin	g <sub>m</sub> , mg/g	$K_L$ , $L \cdot mg^-$	$r^2$	$K_F$ , mg·g <sup>-1</sup>	n	$r^2$	g <sub>m</sub> , mg g <sup>-1</sup>	β, mol <sup>2</sup> kJ <sup>-2</sup>	E, kJ mol	$r^2$
	Cs									
PR2	24.2	0.0042	0.98	0.76	2.25	0.9	46.9	0.0061	9.1	0.98

- ► For the most of prototypes full Cs and Rb capacities are close to theoretical.
- ► For PR2 full Cs and Rb capacities are higher than theoretical according of three experiments and may be related with complex formation of 1 molecule of CA with 2 ions of Cs, because of the second crown-ether ring.







# Elution tests with low- (PR8) and high-capacity (PR7) IL prototypes

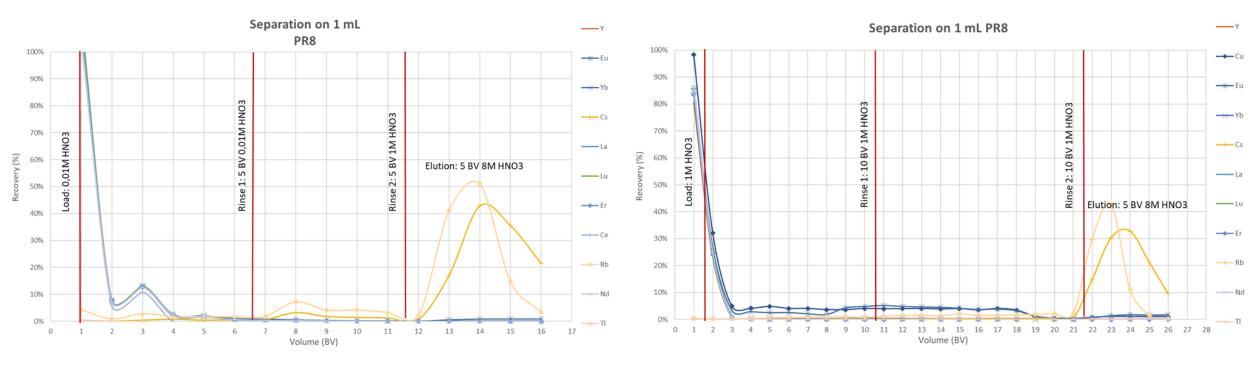
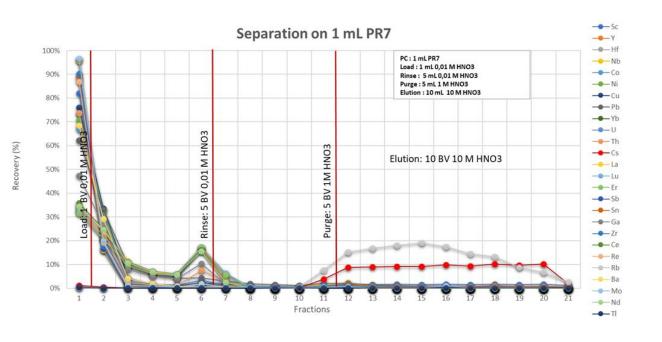


Fig. 18: Separation of Rb and Cs on PR8 (loading in 0,01 M HNO<sub>3</sub>)

Fig 19: Separation of Rb and Cs on PR8 (loading in 1 M HNO<sub>3</sub> solution)



# Elution tests with low- (PR8) and high-capacity (PR7) IL prototypes



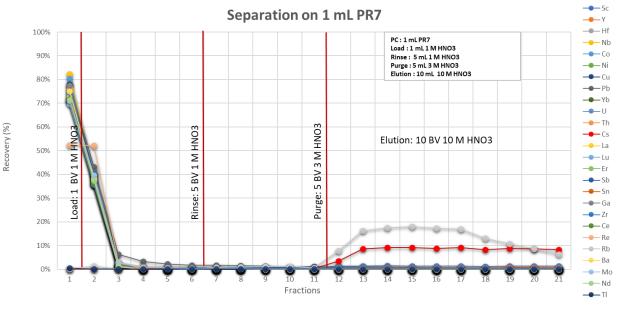


Fig. 20: Separation of Rb and Cs on PR7 (loading in 0,01 M HNO<sub>3</sub>)

Fig. 21: Separation of Rb and Cs on PR7 (loading in 1 M HNO<sub>3</sub> solution)



# Elution tests with high-capacity prototype (PR2)

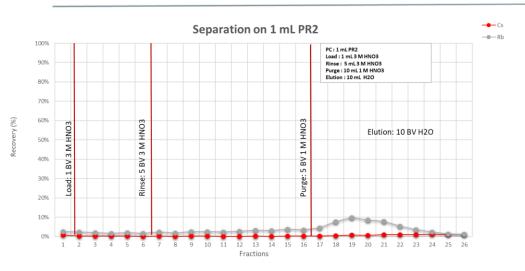


Fig. 22: Separation of 1 µg Rb and Cs on PR2

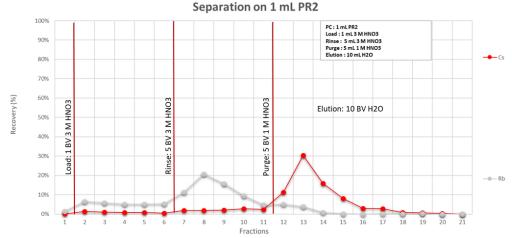


Fig. 24: Separation of 1000 µg Rb and Cs on PR2

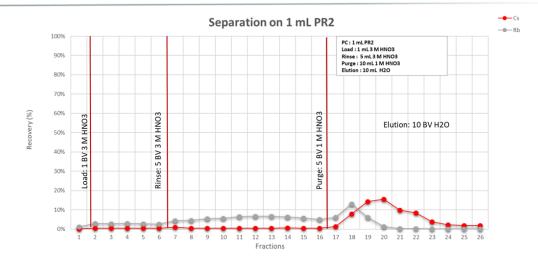


Fig. 23: Separation of 100 µg Rb and Cs on PR2

- ► There is no elution of µg amounts of Rb and Cs from the PR1, PR2 and PR4 with water or weak acid. This contradicts the capacity and Dw ME experimental data.
- ▶ ppb concentrations of Cs on PR1,2, 4-6 cannot be eluted with water or 0,01 M HNO<sub>3</sub>.
- ▶ It is possible to separate "high" amounts (100 μg, 1000 μg) of Rb and Cs with PR1 and PR2. Elution of Rb is possible with 1 M HNO3, elution of Cs is possible with H2O (with "tail" of Rb in Cs fraction).



# Elution tests with high-capacity prototype PR1

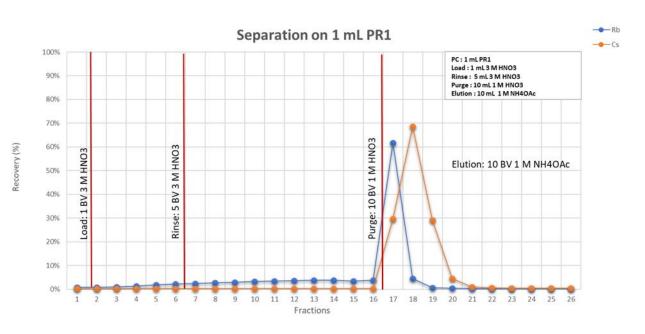


Fig. 25: Separation of 1 µg Rb and Cs on PR1

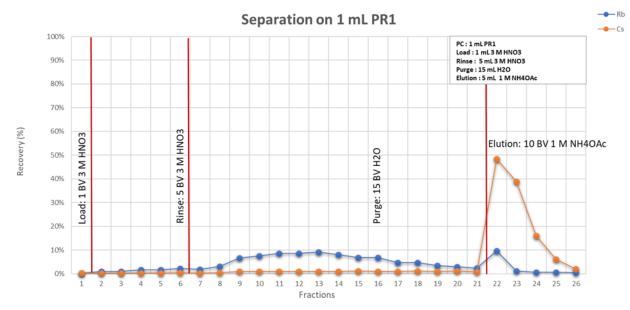


Fig. 26: Separation of 1 µg Rb and Cs on PR1



# Elution tests with high-capacity prototype PR1

Talanta 226 (2021) 122121



Contents lists available at ScienceDirect

#### **Talanta**

journal homepage: www.elsevier.com/locate/talanta





Determination of low-level <sup>135</sup>Cs and <sup>135</sup>Cs/<sup>137</sup>Cs atomic ratios in large volume of seawater by chemical separation coupled with triple-quadrupole inductively coupled plasma mass spectrometry measurement for its oceanographic applications

Liuchao Zhu, Xiaolin Hou\*, Jixin Qiao

Technical University of Denmark, Department of Environmental Engineering, Risø Campus, Roskilde, DK-4000, Denmark

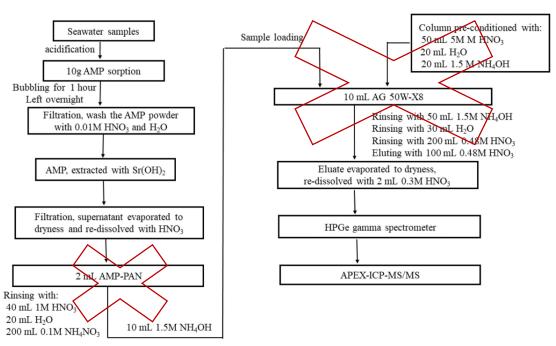


Fig. 2. Chemical procedure for separation of sesium form large volume seawater sample



## Direct sorption of Rb and Cs from seawater on 2 mL cartridges IL prototypes

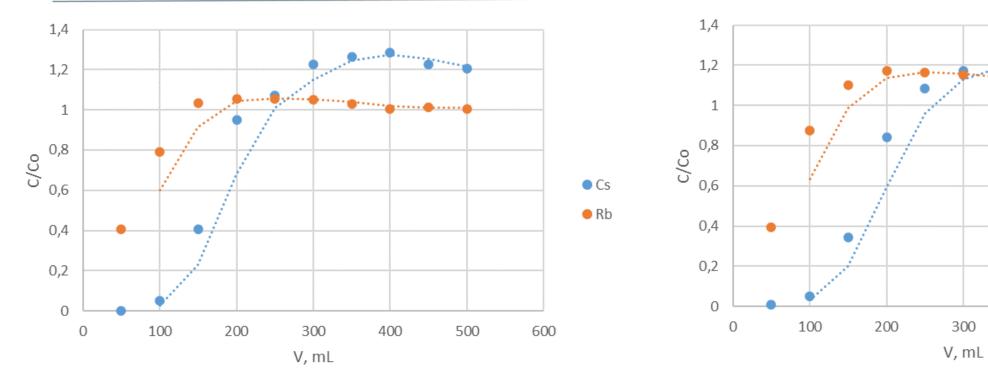


Fig. 27. Sorption curves of Cs and Rb Fig. 28. Sorption curves of Cs and Rb on PR7 from seawater (pH 7,9). Flow rate is 1

400

500

600

Cs

Rb

on PR7 from seawater (pH 2).

**BV/min** 



# Direct sorption of Rb and Cs from seawater on 2 mL cartridges IL prototypes

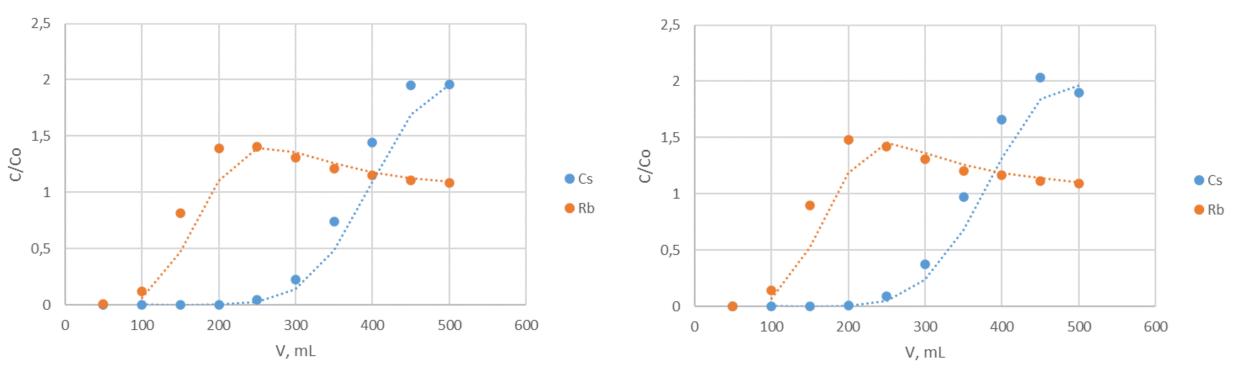


Fig. 29. Sorption curves of Cs and Rb on PR9 from seawater (pH 2).

Flow rate is 1

BV/min

Fig. 30. Sorption curves of Cs and Rb on PR9 from seawater (pH 7,9).

More than 100 BV for Cs breakthrough on the most effective PT9

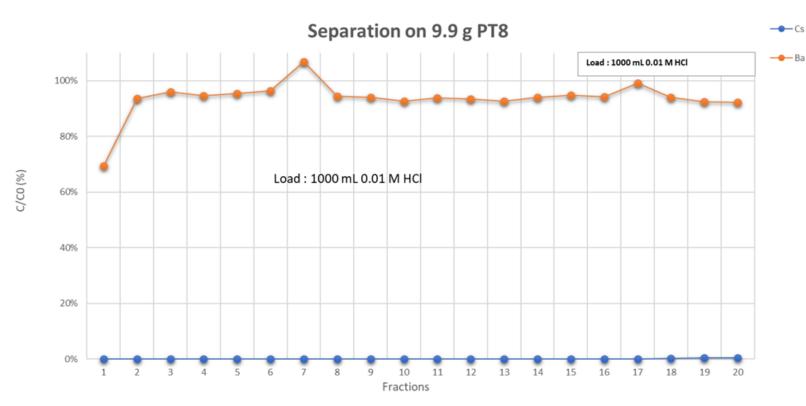
The PT10 and PT11 are less effective

No difference between seawater with (pH 2) and without (pH 7,9) acidification

Nature of maximum in the beginning retention of Cs and after substitution of Cs with Na, K etc



#### Cs capture on PT8



#### With loading of 1 mg of Cs:

- there is no breakthrough of Cs.
- elution of Cs is full.

- 1 mg of Cs and Ba were load with 1 L of 0.01M HCl on 20 mL cartridges of PT8 (9.9 g);
- 50 mL of 0.01 M HCl were used for precondition of resin
- 50 mL of 0.01 M HCl were used for rinsing of resin
- 2\*50 mL of 0.5 M (NH4)2CO3 were used for elution of Cs
- fractions were diluted 10 times
- flow rate is 10 mL/min.

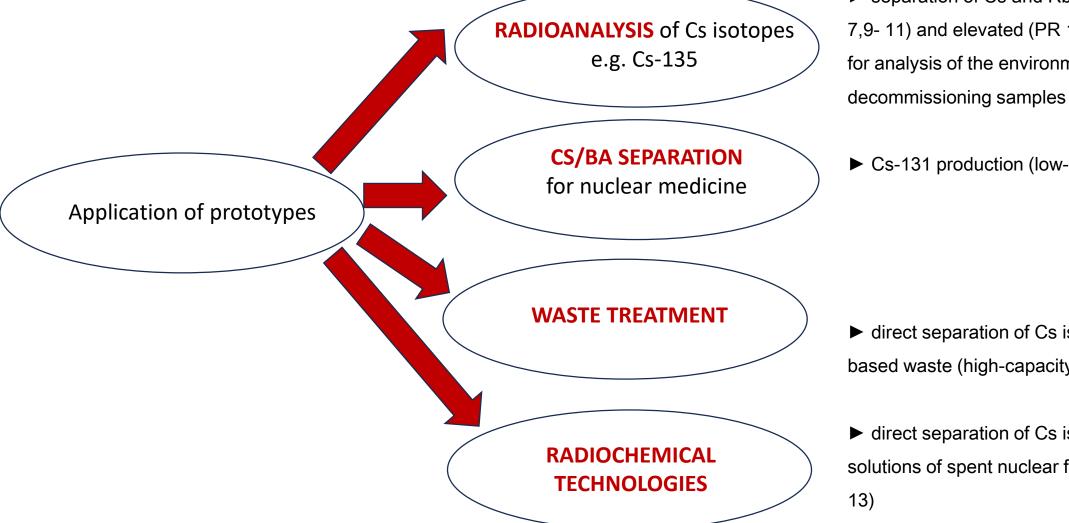


#### CONCLUSIONS

- ► Calixarene based prototypes show high selectivity for Rb and Cs in wide range of HNO<sub>3</sub> concentrations.
- ► The breakthrough capacities up to 19 mg/g resin were achieved. For the most of prototypes full capacities are close to theoretical, but for PR9 and BEBH-based PR2, 10,11 they are higher.
- ► Four ionic liquids-based prototypes with high (PR 7, 9) and low capacity (10-11) were developed for separation of Rb and Cs from HNO<sub>3</sub> solutions in wide range of concentration (0,01 1 M). It is possible to eluted Rb and Cs with 10 M HNO<sub>3</sub>.
- ► Three high-capacity prototypes (PR 1, 2, 13) were developed for separation of Rb and Cs from 3 M HNO<sub>3</sub>. But elution of Cs with water are strongly dependent on initial concentration of metals. It is no possible to elute them with water after sorption from 1 μg/L solutions.
- ► The efficiencies of sorption for Cs on PR 1, 2, 7, 9-11 are near 50% even in 1 M KNO<sub>3</sub>.



#### POSSIBLE APPLICATION



- separation of Cs and Rb isotopes from low (PR) 7,9-11) and elevated (PR 1, 2, 13) HNO<sub>3</sub> solutions for analysis of the environmental and
- ► Cs-131 production (low-capacity PT8)

- direct separation of Cs isotopes from seawaterbased waste (high-capacity PR 9).
- direct separation of Cs isotopes from 3 M HNO<sub>3</sub> solutions of spent nuclear fuel processing (PR 1, 2,

# Thank you for your attention!









