

Ian Croudace, Phil Warwick, Richard Marsh and Dave Reading

### PYROLYSER GEN IV FURNACE SYSTEM



# Raddec furnace design

- Designs, tests and markets innovative radioanalytical technologies for extracting volatile radionuclides from diverse materials.
- Designed underpinned by detailed understanding of the technical issues and challenges faced by modern radioanalytical laboratories.



## Pyrolyser-Trio Furnace Systems

Analytical furnace system optimised for the quantitative extraction of volatile radionuclides, such as <sup>3</sup>H, <sup>14</sup>C, <sup>36</sup>Cl and <sup>129</sup>I from solid and liquid samples.


#### **Unique features of Pyrolyser**

- Fully integrated system with 3-contiguous heating zones
- Can handle 0.1g up to 40g samples (depending on composition)
- simultaneous extraction of samples using 2, 4 or 6 worktubes
- designed and evaluated to provide a safe and efficient means of extracting volatile radionuclides from almost any type of sample (foodstuffs, biota, soil, sediment, concrete and other building materials, metals and bioassay samples)





## Evolution of the Pyrolyser









### **Pyrolyser Gen IV**

- the next generation of furnaces



## Pyrolyser Gen IV



The Pyrolyser-6 Trio Gen IV is the latest and most advanced version of the successful and class leading Pyrolyser series. This extends the flexibility of these robust multi-worktube, 3-zone furnaces.



The Gen IV integrates the latest in HMI-PLC technology with a user-friendly intuitive interface (touch-screen) to enable straightforward set-up of heating recipes by users.



## Pyrolyser-6 Trio Generation<sup>IV</sup>

#### The Pyrolyser- Trio GenIV HMI-PLC system :-

- 3 independently controllable furnace zones (with synchronized segments)
- Stores 20 editable heating programs
- Up to 15 segments per program
- The user can modify existing programs whilst the Pyrolyser is running a current program.
- A multi-level LOGIN system (Operator, Supervisor, Engineer)

Uses SIEMENS SIMATIC HMI-PLC with Raddec custom program interface

7" HMI (touch screen programming)


3 x EPC2000 O/T controllers

Sample and Mid-zone rapid cool down facility for rapid cycling (fan+chimney)



## Pyrolyser Gen IV layout

#### **Gen IV system**



Available in 2 construction configurations

- Sample Mid Catalyst
- Catalyst Mid Sample

#### **Components**

IDENTIFIER	FEATURE
1	Emergency Stop Switch
2	Chimney Cooling Fan Switch
3	Ethernet / USB Sockets
4	Air / N <sub>2</sub> / O <sub>2</sub> Inlet flow meters
5	Work tube supply flow meters (1-6)
6	Element Isolation switches
7	Element and Overtemperature LEDs
8	Siemens SIMATIC HMI
9	Drawer handles




## Rear layout



Identifier	Feature	Description
1	Rear RJ45 connector	Provides direct network connection to the internal EWON ** communications module used by Raddec for secure remote diagnostics / updates via the internet. If the unit requires a software update for example, the EWON allows temporary remote connection when approved by the Pyrolyserowner.
2	Power inlet	Main power inlet (nominally 230VAC, 32A)



## Side view



Identifier	Feature
1	Cooling Fan (one per side)
2	Gas Outlets for Work Tubes
3	Supply gas inlets
4	Work Tube positions
5	Chimney lever



## Gen IV instrument draw system







# Enhanced system building and servicing using an instrument drawer system

Enhanced electrical build to meet CSA standard

Siemens SIMATIC HMI-PLC

24 Volt DC components for enhanced safety

Single centrifugal fan with manifold to cool two zones

Programmable AIR, OXYGEN and NITROGEN supplies

Single gas distribution manifold system

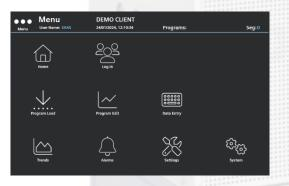




The **Pyrolyser- Trio GenIV HMI-PLC** system stores 20 editable programs; each program offers up to 15 segments.

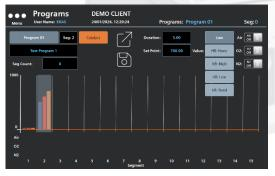
The user can modify existing programs whilst the Pyrolyser is running a current program.

A multi-level LOGIN system is available to manage users at different levels (Operator, Supervisor, Engineer)








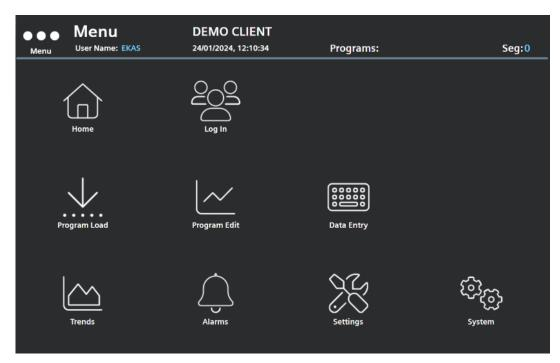








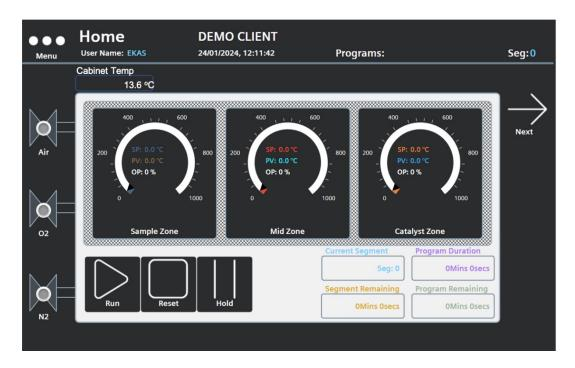




The Menu screen provides the access to all the sub screens on the HMI.

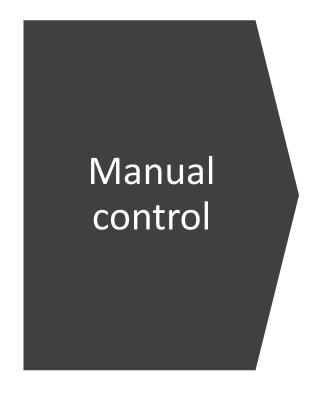


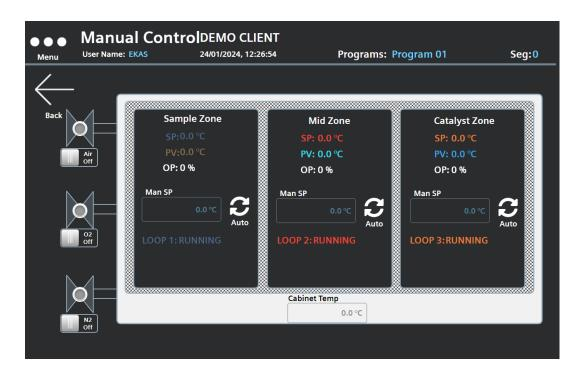




The **HOME** screen provides an overview of the Pyrolyser-6 Trio GenIV, it displays all the temperature and profile information. The 3 heating zones are visually displayed, indicating their current SP, PV & OP%. In the correct Log In Mode pressing on the centre any of the zones will take you to the relevant settings for this zone, see section 5.2 for more details on PID settings.



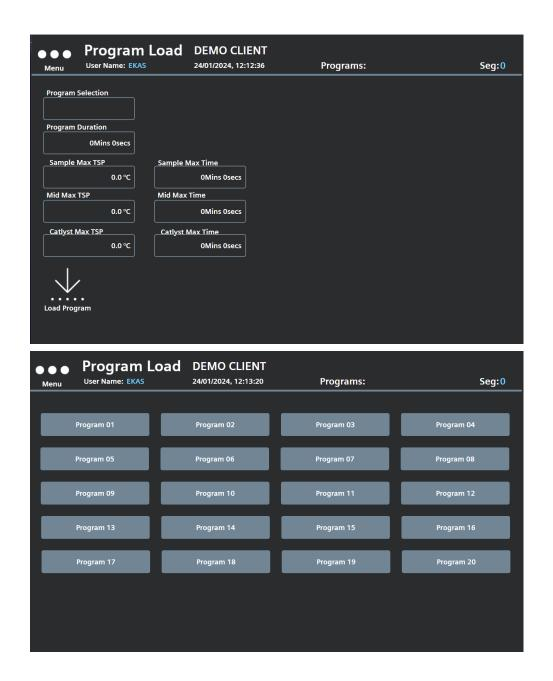




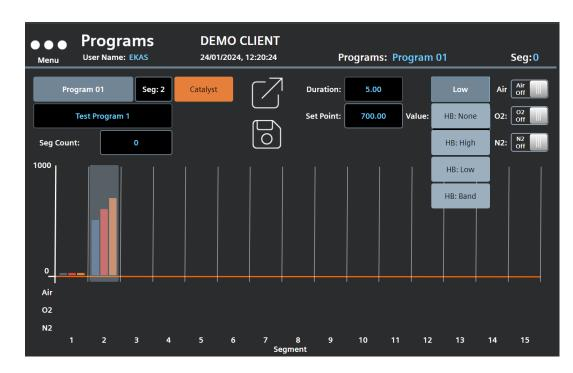
The MANUAL Control screen provides a similar overview to the MAIN screen, however it also provides the user with some manual options for operation of the Pyrolyser outside of a predefined programme.



# Programme load








The **Program Edit** screen is divided into 2 parts, the upper part provides the user with the relevant options for the program name and segments. The lower part provides a graphical overview of the profile, segments and the gas supply solenoids that are active.







The trends page provides a historical graphical view of all the points being logged. The historical temperatures of the sample, mid and catalyst zones can be selected from the drop down menu.



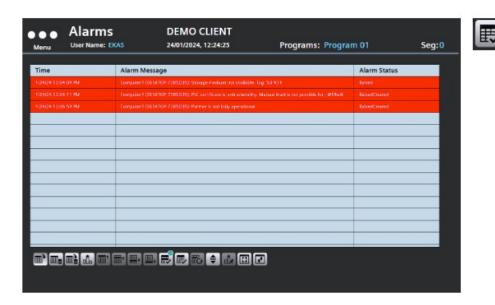




- Data can be entered for all 6 Work tubes;
- Data entry is not mandatory to run a new cycle.
- The catalyst type and the wet or dry field have dropdown boxes displaying all options available.





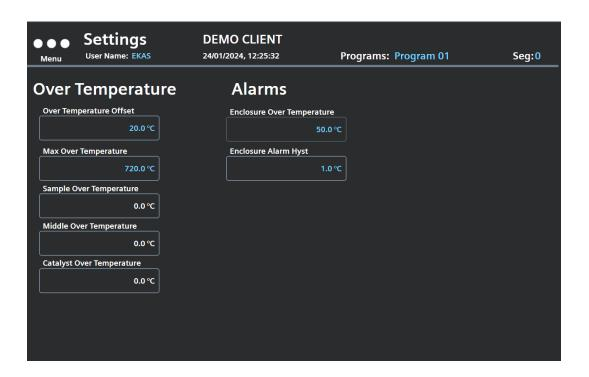


Clear

All active alarms are listed here, along with their status. Status can either be 'Raised', or 'raised and cleared'. Alarms can be cleared by pressing 'Clear' button, if the alarm condition is still active the alarm will change to 'raised and cleared'.

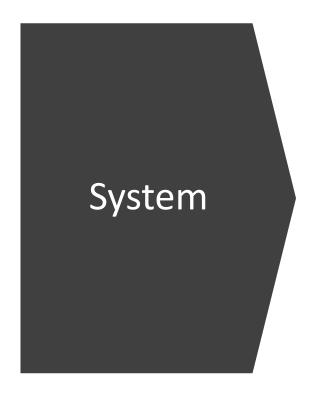


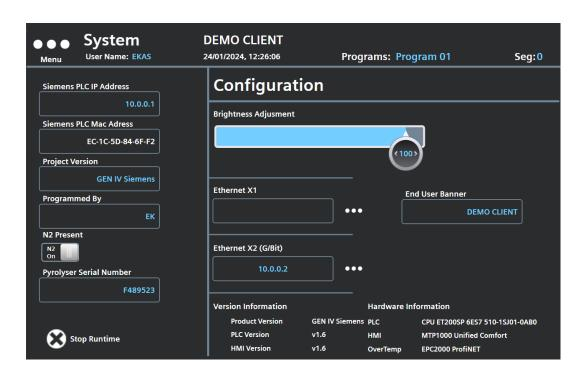




The *Settings* screen allows the user to set the over temperature offset and Enclosure over temperature alarm for the Pyrolyser







The *System* page provides basic information about the system (IP / MAC address of the PLC, Project version and software version information, System Serial No.). The page also allows users to adjust the display brightness and enter a User Banner (e.g. Company Name).



## System

- Remote access the Pyrolyser PLC via an on-board EWON interface module
- Online diagnostic or troubleshooting
- Remote software updates
- Pyrolyser must be connected to an external internet access point (either via a local network or cellular data hotspot) using a standard cat5 network cable connected to the RJ45 port on the rear panel of the Pyrolyser.

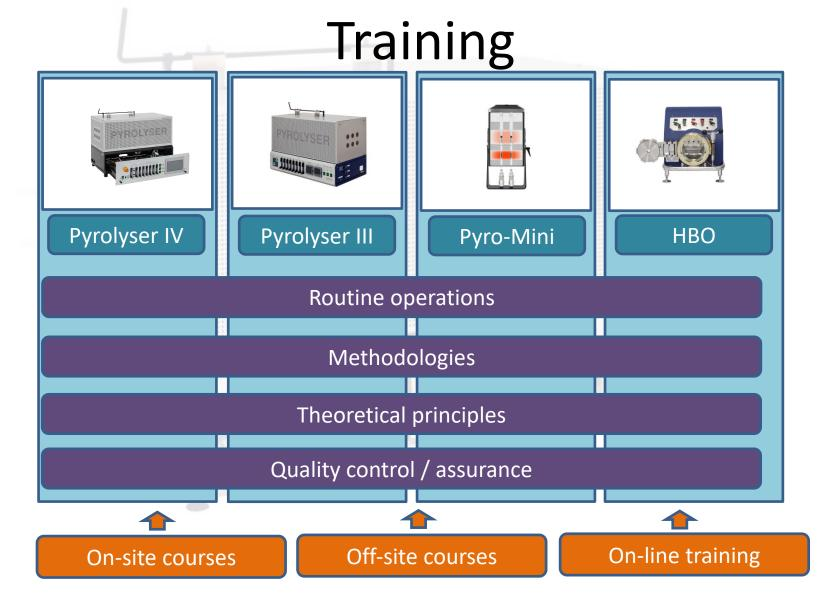




## Other improvements

- New standard worktube with a B34 entry cone to fit larger diameter boats (25cm OD x 20 cm); accommodates 10 grams fish
- Provision of larger diameter worktubes (up to 42 mm OD to enable even larger sample to be loaded (e.g. 10+ grams Fish, biota, foodstuffs)
- Development of a method to cleanly oxidise 10 g fish in 7.5 hours which generates approx. 6 g combustion water.
- A single Pyrolyser can readily process 60 g of fish in 1 working day
- FUKUSHIMA MARINE MONITORING STUDIES some labs require 100 g Fish to be processed to generate 70 mL of combustion water for large volume LSC measurements







### Online

Main web site at

www.raddec.com

 Also, see technical videos on YouTube (follow link from our website)





www.raddec.com

